Vacuum unit Tecno Style Mini

Area of use: domestic homes, apartments, small spaces Max. surface to be cleaned: 150 1 single user Pipe net Ø 50 mm CE IP20



Tecno Style Mini is a concentrate of power for installations in small spaces.

Even if smaller suction power and comfort are unchanged. For those who do not want to compromise.

The Tecno Style Mini central vacuum cleaner is designed specifically for domestic dust extraction.

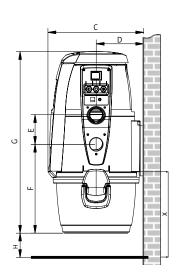
Available in a single motor with Mini body for cleaning surfaces up to 150m² for system used by a single user.



Available motorisations						
3107.1TER	Tecno Style Mini	up to 150 m ²				

Table of measurements and technical data

Tecno Style Mini is available in a single motorisation, suitable for cleaning up to 150m2 of surface area. The small footprint guarantees installation even in small spaces.





MODEL		Tecno Style Mini		
ARTICLE	3107.1TER			
Recommended aspirant o	4			
Max. surface to be cleane	150m2			
Operators		1		
Micro-dust vent		SI		
On-board inlet valve		NO		
Air inlet/Air outlet	Ø mm	50		
Degree of protection	IP	20		
Power supply	V ac	220/240		
Frequency	Hz	50/60		
Motor power	kW	1,25		
Absorption	А	5,0		
Power supply sockets	V dc	12		
Maximum air flow rate	m3/h	200		
Max. depression	mbar	274		
Filtration class		M		
Filter surface area	cm²	3100		
Dust container capacity	l	15		
Air exhaust silencer (Ø 50 n	SI			
Weight	kg	8,5		
Measurement A	mm	210		
Measurement B	mm	340		
Measurement		345		
Measurement D	mm	170		
Measurement E	mm	108		
_M easurement F	mm	320		
Measurement G	mm	650		
Measurement H (min.)	mm	100		
MeasurementX (min.)	mm	350		
Noise level lower than	dB(A)	70		

P.N.: rated noise values, may vary depending on environment and type of installation.

Certifications



Marking of conformity with European Community Directives.



Protection degree



Electrical insulation

CLASS I

TECNO STYLE MINI LINE - APPLIANCES COMPLYING WITH THE FOLLOWING STANDARDS:

RELEVANT EEC DIRECTIVES:

- 2006/42/CE
- 2006/95/CE
- 2004/108/CE

APPLIED HARMONISED STANDARDS:

- EN 60335-1:2012
- EN 60335-2-2:2010
- EN 61000-3-2 : 2006 + A2 : 2009
- EN 61000-3-3 : 2008
- EN 55014-1 : 2006 + A1 : 2009
- EN 55014-2 : 1997 + A2 : 2008
- EN 62233: 2008

ROHS DIRECTIVE 2002/95

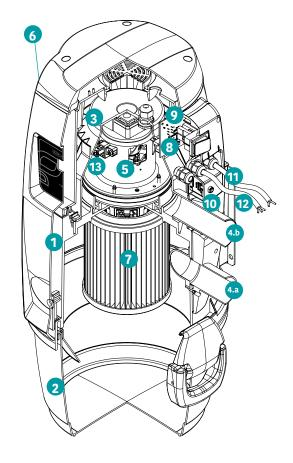
COMPLIANCE TO REACH DIRECTIVES

 $\ensuremath{\text{N.B.:}}$ strictly adhere to the regulations in force for installation

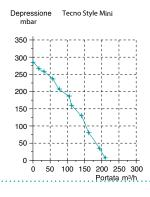
Technical characteristics and section

- Self-supporting cylindrical polypropylene and ABS shell
- 2. 15 l polypropylene dust dust container with PA6 nylon handles
- 3. Soundproof motor compartment
- 4.a Installation connection, dust inlet
- 4.b Exhaust connection, air outlet
- 5. Motor-impeller assembly, consisting of single-phase brush-type electric motor and impeller pack
- 6. Vacuum breaker valve
- 7. Class M filter cartridge
- 8. Electronic control board with double protection with disconnecting fuse holders on both primary and secondary circuits
- 9. Soft Start electronic board for gradual motor start-up
- 10. Safety temperature sensor protection requiring manual reset
- 11. 12 V dc inlet valve power supply
- 12. Power supply cable
- 13. Dust inlet

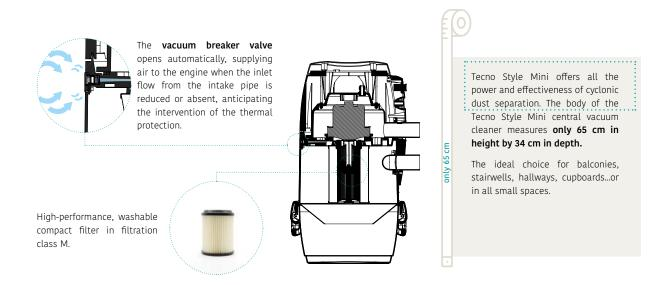
Tecno Style Mini includes the silencer and pipe connection sleeves and is compatible with all Sistem Air cleaning accessories.



Performance Graphs



Mini shell and vacuum breaker valve



Basic installation principles

The following are the basics for the correct installation of the Tecno Style Mini central vacuum cleaner. The room chosen for the installation must be protected from the weather, humidity and excessive changes in temperature as well as away from heat sources.

In the case of a building on several levels, we recommend installation always on the lowest level.

Fixing the central unit

Tecno Style Mini is supplied complete with a steel bracket for wall mounting.

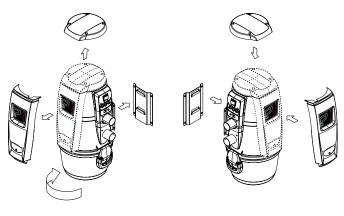
P.N. it must be fixed so that the dust container is more than 10 cm from the ground



Engagement on fixing bracket

Reversibility of right/left connections

The Tecno Style Mini central vacuum cleaner is prepared for easy connection of the IN inlet IN and the OUT outlet OUT to the pipe network, either left or right .



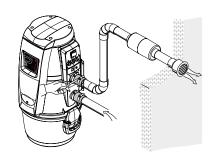
IN/OUT arranged on the right

IN/OUT arranged on the left

Connection to the pipe network

Connection to the piping network is via the vibration-damping sleeves and clamps supplied.

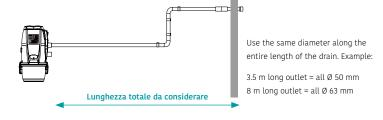
Tecno Style Mini is also supplied complete with a Ø 50 mm air outlet silencer.



Air outlet sizing

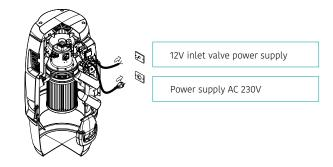
The air outlet must be sized to the length of development by strictly adhering to the indications given in the table, in order to create optimal conditions for air expulsion.

Air outlet line length	Diameter Ø
max 4 m	50 mm
oltre 4 m	63 mm



Electrical connection

To make the correct mains connection of the Tecno Style Mini central vacuum cleaner, follow the instructions shown in the diagram below. For further details, please refer to the technical manual.



Spare parts table

The spare parts available for the Tecno Style Mini central vacuum cleaner are listed below.

Model	Article	Cartridge filter	Silencer venting	Bags universal	Electronic board	Motor
Tecno Style Mini	3107.1TER	1610.5	110001	1614.4	Contact customer care service	

Sistem Air customer care contacts

TECOO STYLE

Mail info@sistemair.it

Tel +39 0381 650082

WhatsApp +39 340 4090146

DOWNLOAD
FULL MANUAL

